

## Texas Regional Collaboratives for Excellence in Science and Mathematics Teaching

### FACT SHEET

#### WHO WE ARE

An award-winning statewide network of sixty P-16 partnerships that provide sustained and high intensity professional development to P-12 teachers of science and mathematics across the state. This infrastructure of over 46 institutions of higher education collaborating with the Texas Education Agency, education service centers, school districts, and business partners, has a 17-year track record of designing and implementing exemplary professional development using researchbased instructional models, materials, and best practices.

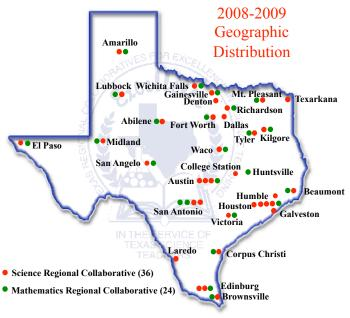
#### **OUR MISSION**

To provide Texas science and mathematics teachers with support systems of scientifically researched, sustained, and high intensity professional development and mentoring to assist them in the implementation of the Texas Essential Knowledge and Skills (TEKS). Our programs equip teachers with the necessary knowledge and skills to engage students in meaningful science and mathematics learning experiences. Activities are designed to improve students' scientific thinking, their mathematical and technological literacy, and interest to pursue science and engineering related careers.

#### **ACHIEVEMENTS**

• Served over 1.5 million students across Texas through improved instruction and performance of participating teachers; developed the leadership capacity of approximately 16,000 Science Teachers Mentors (STMs) through sustained and high intensity professional development. These STMs are in turn sharing their experiences with thousands of teachers through mentoring, peer coaching, technical assistance, and workshops at the campus, district, and regional levels. In addition, over 16,500 mathematics teachers have received training in mathematics professional development modules sponsored by the Texas Education Agency. Science and Mathematics teachers in almost all of the State's 254 counties have been the beneficiaries of the this extensive statewide support system.

■ Received commendation from U.S. Department of Education, National Science Foundation, policy makers, legislators, and business partners; inducted into the *Texas Science Hall of Fame*, and recognized by the Governor, the Senate and House of Representatives for distinguished achievements and contributions to supporting science education.



#### ACTIVITIES

■ **Professional Development Academies** (PDAs) are provided to Instructional Teams that consist of professors of science, mathematics, and engineering education, instructional specialists and master teachers.

• **Professional Development Programs** designed by instructional teams at each Regional Collaborative provide 75 to 105 contact hours of TEKS-based professional development to prepare teachers to become Science Teacher Mentors (STMs), and Mathematics Teacher Mentors (MTMs).

• Honoring the Teachers events recognize and honor participating teachers and engage policy makers, legislators, and state leaders in the program.

• The **Annual Meeting** brings together teacher leaders, education and business leaders, policy makers, and legislators to share, network, communicate, and celebrate the achievements of the Collaboratives.

<b>SCIENCE</b>	2007-2008		MATHEMATICS		
77 37	Ţ	COLLABORATIVES	$\Rightarrow$	22	0
784	¢	DISTRICTS	⇒	818	R
2,324	¢	CAMPUSES		2,153	
7,894	¢	TEACHERS	⇒	8,033	10
497,322		STUDENTS		433,782	

One Year Data: August 1, 2007 - July 31, 2008

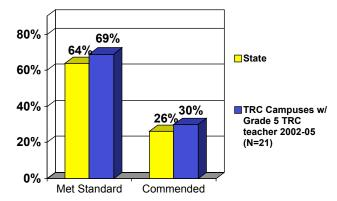
Student numbers based on a student/teacher ratio of 63:1 in science and 54:1 in math

### www.theTRC.org

# INDICATORS OF SUCCESS: IMPACT ON STUDENTS AND TEACHERS OF SCIENCE

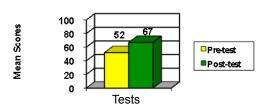
■ Elementary campuses with at least one Grade 5 TRC teacher each year during 2002-2005 scored higher on the Elementary Science TAKS (Texas Assessment of Knowledge and Skills), than the state average. Differences in student achievement were demonstrated both in the percentage of students that met state standards as well as the percentage of students that achieved a Commendable Performance rating.

Elementary Science TAKS (2005) - Three-Year Analysis



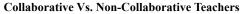
• On average, scores for Collaborative teachers on tests of science content knowledge increased from a mean of 52 before TRC training to a mean of 67 after TRC participation.

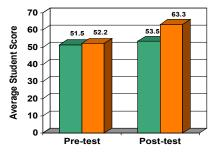
#### Average STM Science Content Knowledge Gains 2007-08



Summary of 36 different tests of science content knowledge administered to classroom teachers. Test content covered a range of topics including physics, chemistry, biology, Earth science, and science process skills.

Students taught by teachers in the Rice University Regional Collaborative showed significant improvement as compared to nonparticipant teachers in the same school district on a test consisting of items from the Third International Math and Science Study (TIMSS), and released state test items.





Non-participant Students Participant Students



**Current Texas Regional Collaboratives** 

RL	Nº Se Current rexas Regional Conabol atives
1	<ul> <li>Region 1 Collaborative/Edinburg</li> <li>UT-Pan American Regional Collaborative/Edinburg</li> <li>UT-Brownsville Regional Collaborative/Brownsville</li> <li>TAMIU Regional Collaborative/Laredo</li> </ul>
2	<ul> <li>Region 2 Collaborative/Corpus Christi</li> <li>TAMU-CC/ESC 2 Regional Collaborative/Corpus Christi</li> </ul>
3	✓ ✓ Region 3 Collaborative/Victoria
4	<ul> <li>Region 4 Collaborative/Houston</li> <li>Rice University Regional Collaborative/Houston</li> <li>Galveston County Regional Collaborative/Galveston</li> <li>Lake Houston Regional Collaborative/Humble</li> <li>UHCL/EIH Regional Collaborative/Houston</li> <li>Aldine ISD Regional Collaborative/Houston</li> </ul>
5	✓ ✓ Region 5 Collaborative/ <i>Beaumont</i>
6	<ul> <li>Region 6 Collaborative/Huntsville</li> <li>TAMU-College Station Regional Collaborative/College Station</li> </ul>
7	<ul> <li>✓ Region 7 Collaborative/<i>Kilgore</i></li> <li>✓ ✓ UT-Tyler/East Texas STEM Regional Collaborative/<i>Tyler</i></li> </ul>
8	<ul> <li>✓ Region 8 Collaborative/Mount Pleasant</li> <li>✓ TAMU-Texarkana Regional Collaborative/Texarkana</li> </ul>
9	✓ ✓ Region 9 Collaborative/Wichita Falls
10	<ul> <li>✓ Region 10 Collaborative/<i>Richardson</i></li> <li>✓ UT-Dallas Regional Collaborative/<i>Dallas</i></li> </ul>
11	<ul> <li>Region 11 Collaborative/Fort Worth</li> <li>North Central Texas College Regional Collaborative/Gainesville</li> <li>University of North Texas Regional Collaborative/Denton</li> </ul>
12	✓ ✓ Region 12 Collaborative/ <i>Waco</i>
13	<ul> <li>Region 13 Collaborative/Austin</li> <li>Capital City Regional Collaborative/Austin</li> <li>ACC Regional Collaborative/Austin</li> </ul>
14	✓ ✓ Region 14 Collaborative/ <i>Abilene</i>
15	✓ ✓ Region 15 Collaborative/San Angelo
16	✓ ✓ Region 16 Collaborative/Amarillo
17	✓ ✓ Region 17 Collaborative/Lubbock
18	✓ ✓ Region 18 Collaborative/Midland
19	✓ ✓ Region 19 Collaborative/ <i>El Paso</i>
20	<ul> <li>✓ Region 20 Collaborative/San Antonio</li> <li>✓ ✓ OLLU Regional Collaborative/San Antonio</li> </ul>

• Two Louisiana Regional Collaboratives, *Louisiana State University/Southern University* Regional Collaborative, and *Louisiana Tech University/Grambling State University* Regional Collaborative, are supported by the Shell-TRC Partnership.



Texas Regional Collaboratives for Excellence in Science and Mathematics Teaching Center for Science and Mathematics Education, College of Education, The University of Texas at Austin Kamil A. Jbeily, Ph.D., Executive Director Tel: 512-471-9400 • Fax: 512-471-9244 kjbeily@mail.utexas.edu • www.theTRC.org